

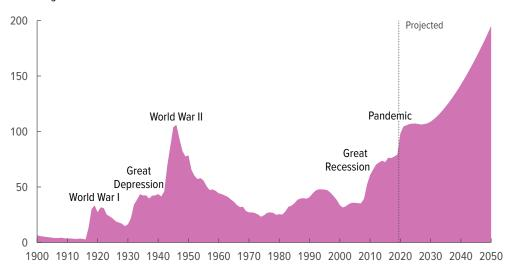
Visual Summary

Each year, the Congressional Budget Office issues a set of long-term budget projections—often referred to as the extended baseline projections—that provide estimates of what federal debt, deficits, spending, and revenues would be over the next 30 years if current laws generally remained unchanged. Relative to the size of the economy, federal debt is higher in this year's projections than it was in last year's projections. The economic disruption caused by the 2020 coronavirus pandemic and the federal government's response to it contribute significantly to that difference.

Debt and Deficits

Federal debt held by the public is projected to equal 195 percent of gross domestic product (GDP) in 2050, and the deficit is projected to equal 13 percent of GDP.

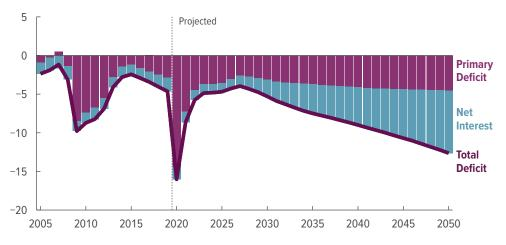
Percentage of Gross Domestic Product



In CBO's projections, federal debt held by the public surpasses its historical high of 106 percent of GDP in 2023 and continues to climb in most years thereafter. In 2050, debt as a percentage of GDP is nearly 2.5 times what it was at the end of last year.

See Figure 1 on page 6

Percentage of Gross Domestic Product



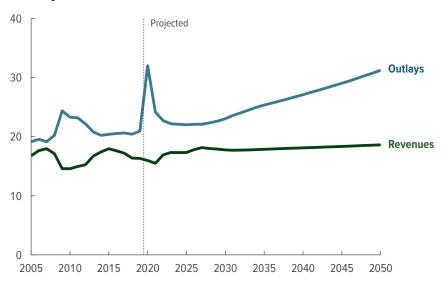
Deficits grow from an average of 4.8 percent of GDP from 2010 to 2019 to an average of 10.9 percent from 2041 to 2050, driving up debt. Net spending for interest rises rapidly and accounts for much of the growth in total deficits in the last two decades of the projection period.

See Figure 4 on page 11

2 THE 2020 LONG-TERM BUDGET OUTLOOK SEPTEMBER 2020

Debt and Deficits (Continued)

Percentage of Gross Domestic Product



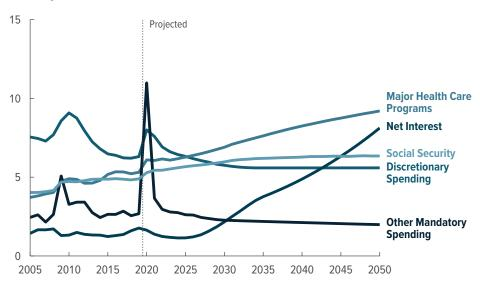
In CBO's projections, growth in outlays outpaces growth in revenues, resulting in larger budget deficits over the long run.

See Figure 3 on page 10

Spending

Federal spending grows from an average of 21.3 percent of GDP from 2010 to 2019 to an average of 29.3 percent from 2041 to 2050.

Percentage of Gross Domestic Product

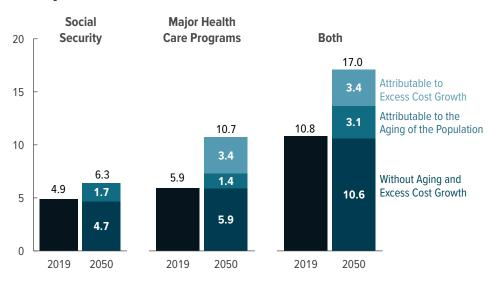


See Figure 3 on page 10

Net spending for interest, measured as a share of GDP, nearly quadruples over the last two decades of the projection period. In addition, after the effects of increased spending associated with the pandemic dissipate, spending as a share of GDP increases for the major health care programs and Social Security.

Spending (Continued)

Percentage of Gross Domestic Product



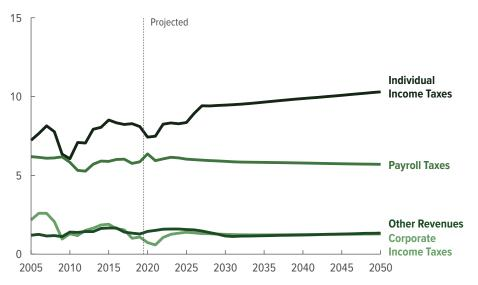
Much of the growth in combined spending for Social Security and the major health care programs results from the aging of the population. Growth in spending for the major health care programs is also driven by excess cost growth—the extent to which the growth rate of health care costs per person (adjusted for demographic changes) exceeds the growth rate of potential GDP (the economy's maximum sustainable output) per person.

See Figure 11 on page 32

Revenues

In CBO's projections, federal revenues increase from an average of 16.4 percent of GDP from 2010 to 2019 to an average of 18.4 percent from 2041 to 2050.

Percentage of Gross Domestic Product



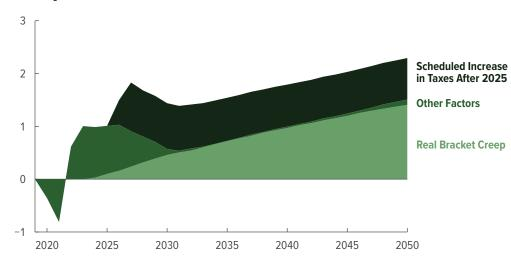
See Figure 3 on page 10

Increases in receipts from individual income taxes account for most of the rise in total revenues. Those receipts increase in 2025 because of the expiration of nearly all provisions of the 2017 tax act that affect individual income taxes.

THE 2020 LONG-TERM BUDGET OUTLOOK SEPTEMBER 2020

Revenues (Continued)

Percentage of Gross Domestic Product



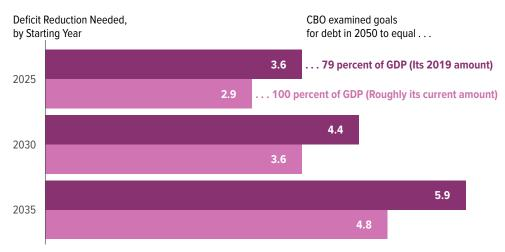
Over the long term, the largest source of growth in tax revenues is real bracket creep—the process in which, as income rises faster than inflation, a larger proportion of income becomes subject to higher tax rates.

See Figure 13 on page 36

Policy Changes Needed to Meet Various Targets for Debt

The reduction in the annual primary deficit (which excludes net spending for interest) needed to make federal debt held by the public in 2050 equal a certain goal would be smaller the sooner the policy changes were implemented.

Percentage of Gross Domestic Product



Even if policymakers took action soon, significant cuts to primary deficits would be necessary for debt to equal 100 percent of GDP in 2050.

See Figure 5 on page 17